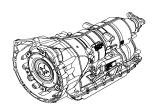
ZF 6HP19X / 6HP21X







6HP19X 6HP21X

Automatic Transmission Spare Parts Catalog



Warranty Information

Warranty coverage for ZF passenger car transmission spare parts and kits covers the first 12 months after installation in the vehicle, or 24 months after purchase from ZF Services.

Warranty of the product is limited to replacement or repair, if found to be defective in ZF material or workmanship, and specifically does not cover removal, reinstallation, or any costs incidental to the repair of the vehicle, or any kind of consequential damages.

All warranty and/or non-warranty returns must be approved.

Disclaimer

The specifications and information shown in this catalog have been compiled from accepted and reliable sources and is believed to be accurate at the time of publication. While ZF Services believes this information is correct, no guarantee or warranty is made as to the accuracy of the information and ZF Services cannot and does not accept or assume any responsibilities for errors, omissions, or consequential harm or damages. Replacement parts should not be used when they do not appear to fit. ZF Services disclaims all liability and responsibility for any harm resulting from any such modifications.

Copyright

Printed in USA - Copyright © 2008 ZF Services

No part of this publication may be reproduced, stored in a retrieval system, or transmitted, in any form or by any means, electronic, mechanical, photocopying, recording, or otherwise, without prior written permission of ZF Services.

Distributed By	

ZF 6HP19X / 6HP21X Automatic Transmission – Spare Parts Catalog



Table of Contents

6HP19X / 6HP21X

Technical Information	
Torque, Gear Ratio & Weight	2
Oil Capacity	2
6HP19X / 6HP21X Lubricants	2
6HP19X / 6HP21X Technical Literature	2
6HP19X / 6HP21X General Transmission Oil Filling Procedure	3 - 6
How To Use This Catalog	7
Type Plate Information	8
6HP19X 1071 020 XXX / 6HP21X 1071 050 XXX	
Spare Parts	
Gearbox Housing Group	9
Torque Converter Group	10
Oil Supply Group	11
Front Planetary Group	12
Rear Planetary Group	13
Coupling A Group	14
Coupling B Group	15
Coupling C Group	16
Coupling D Group	17
Coupling E Group	18
Output Group	19
Filter Group	20
Mechatronic Group	21
Gear Shift System E-Shift Group	22
Gear Shift System M-Shift Group	23
Parking Lock Group	24
Selective Shims, Snap Rings & Kits Content	
Selective Shims	25
Selective Snap Rings	26 - 27
Kits Content	28 - 30



Technical Information

Torque, Gear Ratio & Weight

Input Torque	1 Gear	2 Gear	3 Gear	4 Gear	5 Gear	6 Gear	Rev Gear	Drive	Weight (incl. oil)
258 ftlbs to 295 ftlbs (model specific)	4.17	2.34	1.52	1.14	0.87	0.69	3.40	AWD	~165 lbs.

Oil Capacity

9 liters (9.51 Quarts) + 0.5 liter for cooling system

6HP19X / 6HP21X Lubricants

Amount	ZF Part #	Oil Grade	Notes
209 Liter Drum	S671 090 252	ZF LifeGuardFluid 6	
20 Liter Canister	S671 090 253	ZF LifeGuardFluid 6	
1 Liter Bottle	S671 090 255	ZF LifeGuardFluid 6	
209 Liter Drum	S671 090 280	ZF LifeGuardFluid 6+	For Audi / VW only.
20 Liter Canister	S671 090 281	ZF LifeGuardFluid 6+	For Audi / VW only.

Note: ZF recommends the use of LifeGuardFluid for optimal performance.

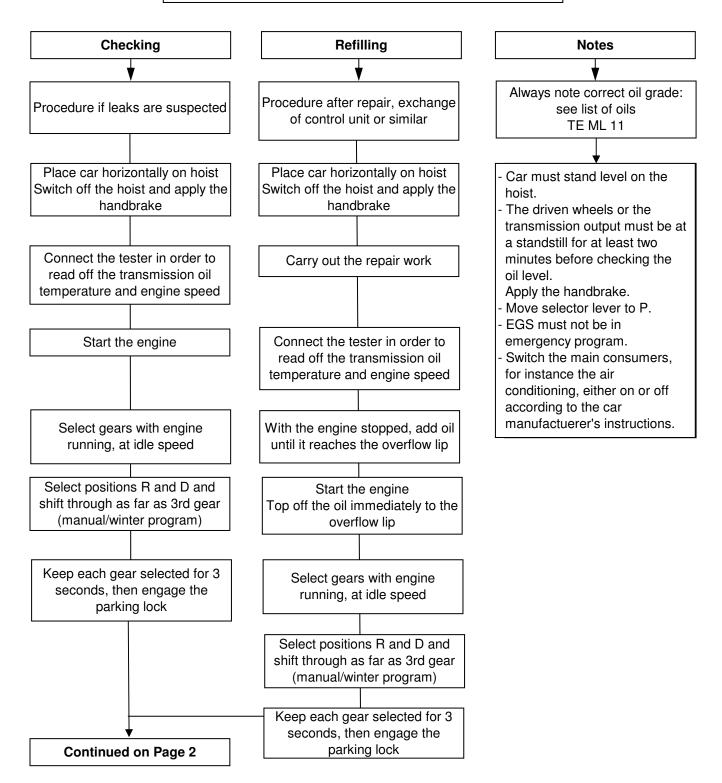
6HP19X / 6HP21X Technical Literature

Language	ZF Part #	Description
English	1071 751 702	6HP19X REPAIR MANUAL (CD)
English	1068 766 701	6HP19X / 6HP21X FUNCTIONAL DESCRIPTION - BMW (CD)
English	1068 766 704	6HP19X / 6HP21X FUNCTIONAL DESCRIPTION - AUDI (CD)



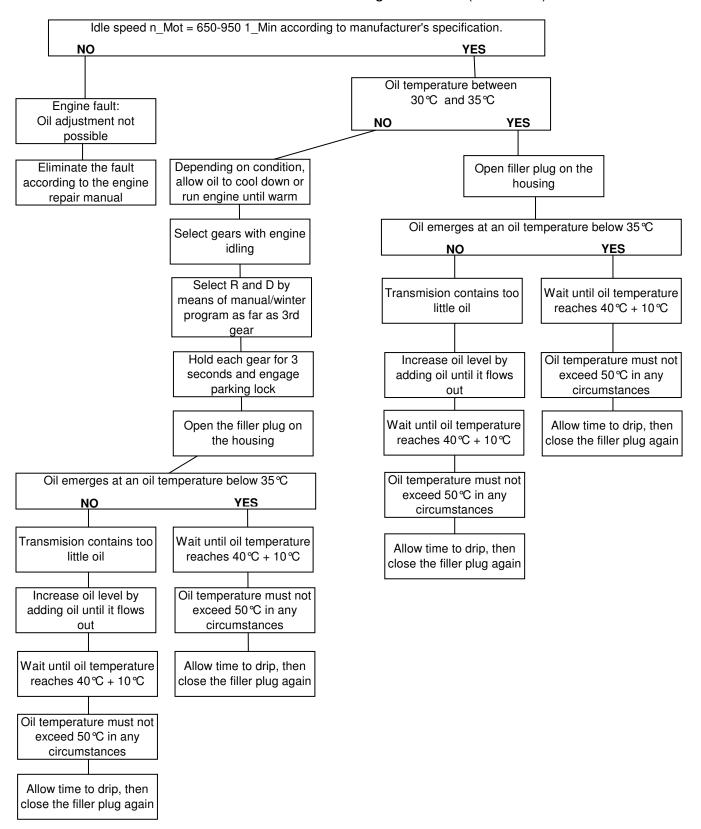
6HP19X / 6HP21X General Transmission Oil Filling Procedure

Adding oil to 6HP19X / 6HP21X automatic transmission - general - up to overflow at 40 ℃





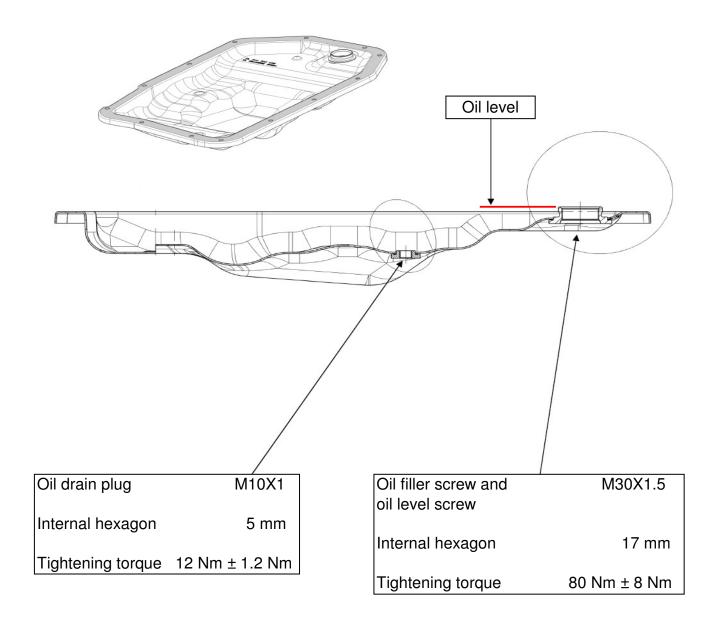
6HP19X / 6HP21X General Transmission Oil Filling Procedure (continued)





6HP19X / 6HP21X General Transmission Oil Filling Procedure (continued)

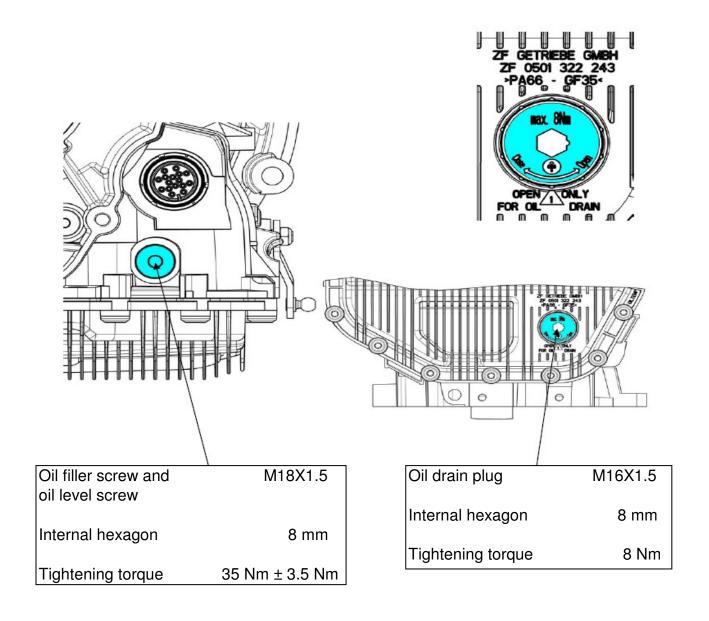
Oil Service 6HP19X / 6HP21X PAN FILL





6HP19X / 6HP21X General Transmission Oil Filling Procedure (continued)

Oil Service 6HP19X / 6HP21X CASE FILL



ZF 6HP19X / 6HP21X Automatic Transmission – Spare Parts Catalog



How To Use This Catalog

Table of Contents

Each transmission group of this catalog is listed in the table of contents. This spare parts catalog includes only transmission specification numbers for North American applications.

Technical Information

All technical information is specific to the transmission models that are referenced in this catalog. Weight and oil capacity information are only approximate and may vary by actual transmission specification. For any technical inquiry, please contact your preferred ZF passenger car transmission distributor for assistance. For a list of technical literature available from ZF or for answers to frequently asked questions about ZF transmissions visit us at www. zf.com/na.

Spare Parts

Each transmission is divide into groups (e.g. gearbox housing group). The position number (**Position #**) is used to identify the location of each spare part in the transmission. A position number like 01.010 is either a spare part or an assembly. A position number like 01.010/110 is a subcomponent of an assembly. Please contact your preferred ZF passenger car transmission distributor about availability of assemblies and subcomponents.

Contact ZF for the most updated part number (for example: 6HP19 1071 040 XXX). Please, have the position number and model number prepared when you call. Thank you.

Use our toll free Service-Hotline: 1-800-451-2595.

The description (Description) identifies the spare part.

The quantity (Quantity) is the amount of spare parts included in one transmission model for a certain position number. The quantity may vary depending on the transmission specification and certain spare parts may be used in multiple positions in the transmission.

The notes column (Notes) gives more information about the spare part (e.g. included in a kit).

Example

OIL SUPPLY GROUP

Position #	Description	Quantity	Notes
10.010	PUMP	1	
10.010/150	NEEDLE SLEEVE	1	
10.090	SHIM	1	Selective shim; see page 25.

Selective Shims, Snap Rings & Kits Content

Each list for selective shims or snap rings is listed in this section of the catalog. Please measure the clearance according to the repair manual and select the required spare part from the table.

The kits content section shows all available kits for the transmission models that are referenced in this catalog, including the content of each kit.

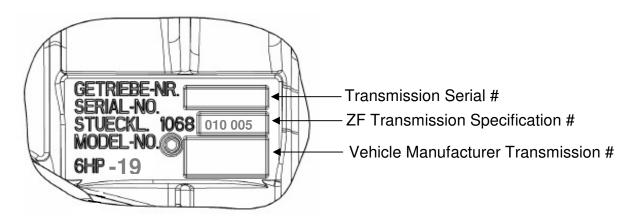
Mechatronic and Valve Body are only available as complete Service-Mechatronic.

ZF 6HP19X / 6HP21X Automatic Transmission – Spare Parts Catalog



Type Plate Information

The type plate is located on the main housing of the transmission. Please refer to the ZF transmission specification # when searching for spare parts and kits in this catalog.

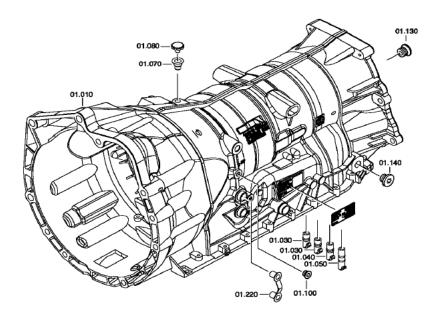




6HP19X 1071 020 XXX / 6HP21X 1071 050 XXX

GEARBOX HOUSING GROUP

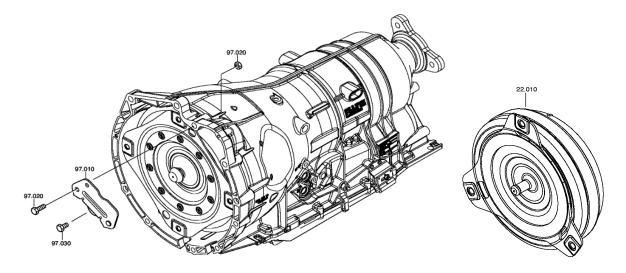
Position #	Description	Quantity	Notes
01.010	GEARBOX HOUSING	1	
01.030	SEALING SLEEVE	2	Included in overhaul kit; see page 30.
01.040	SEALING SLEEVE	1	Included in overhaul kit; see page 30.
01.050	SEALING SLEEVE	1	Included in overhaul kit; see page 30.
01.070	BREATHER TUBE	1	
01.080	BREATHER COVER	1	
01.100	SCREW PLUG	1	M10X1; Included in overhaul kit; see page 30.
01.130	SCREW PLUG	1	M18X1.5; Included in overhaul kit; see page 30.
01.140	SCREW PLUG	1	M18X1.6; Included in overhaul kit; see page 30.
01.220	PLUG	1	12.40





TORQUE CONVERTER GROUP

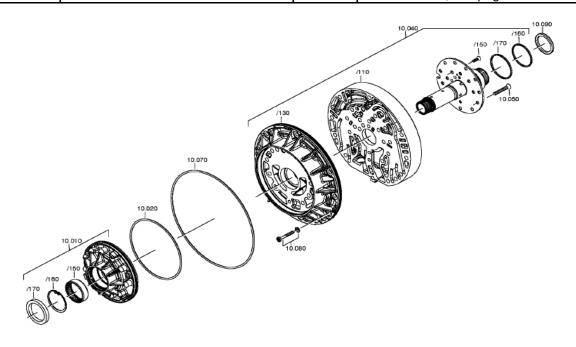
Position #	Description	Quantity	Notes
22.010	CONVERTER	1	
97.010	RETAINING CLIP	1	
97.020	BOLT + NUT	1	
97.030	CAP SCREW	1	





OIL SUPPLY GROUP

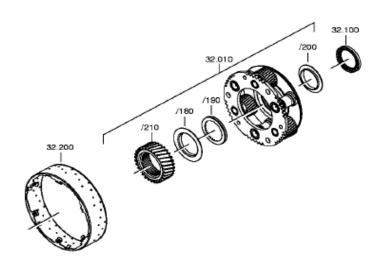
Position #	Description	Quantity	Notes
10.010	PUMP ASSEMBLY	1	
10.010/150	NEEDLE SLEEVE	1	
10.010/160	SNAP RING	1	
10.010/170	SHAFT SEAL	1	Included in overhaul kit; see page 30.
10.020	ROUND SEALING RING	1	Included in overhaul kit; see page 30.
10.040	INTERMEDIATE PLATE ASSEMBLY	1	
10.040/110	INTERMEDIATE PLATE	1	
10.040/130	CENTERING PLATE	1	
10.040/150	COUNTER SPRING	6	M6X28
10.040/160	PISTON RING	1	Included in overhaul kit; see page 30.
10.040/170	PISTON RING	1	Included in overhaul kit; see page 30.
10.050	COUNTER SPRING	11	M6X52
10.070	ROUND SEALING RING	1	Included in overhaul kit; see page 30.
10.080	TORX SCREW	11	M6X8; Included in overhaul kit; see page 30.
10.090	SHIM	1	Selective shim; see page 25.





FRONT PLANETARY DRIVE GROUP

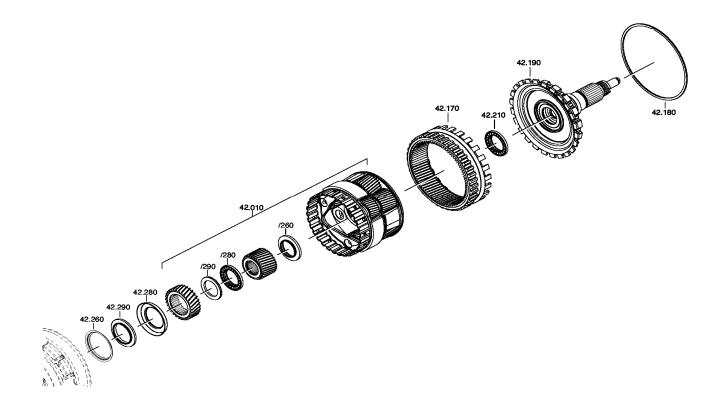
Position #	Description	Quantity	Notes
32.010	PLANET CARRIER ASSEMBLY	1	
32.010/180	ANGLE DISC	1	
32.010/190	AXIAL NEEDLE BEARING	1	
32.010/200	ANGLE DISC	1	
32.010/210	SUN GEAR	1	
32.100	AXIAL NEEDLE BEARING	1	
32.200	OIL COLLECTING PLATE	1	





REAR PLANETARY DRIVE GROUP

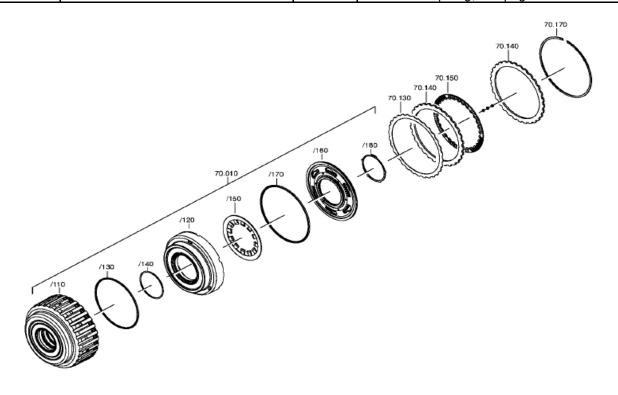
Position #	Description	Quantity	Notes
42.010	PLANET CARRIER ASSEMBLY	1	
42.010/260	AXIAL NEEDLE BEARING	1	
42.010/280	AXIAL NEEDLE BEARING	1	
42.010/290	AXIAL WASHER	1	
42.170	RING GEAR	1	
42.180	SNAP RING	1	
42.190	OUTPUT SHAFT	1	
42.210	AXIAL NEEDLE BEARING	1	
42.260	STOP RING	1	
42.280	ANGLE DISC	1	
42.290	AXIAL NEEDLE BEARING	1	





COUPLING A GROUP

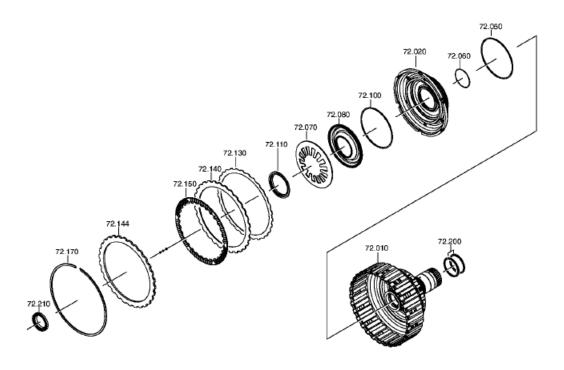
Position #	Description	Quantity	Notes
70.010	CYLINDER ASSEMBLY	1	
70.010/110	CYLINDER	1	
70.010/120	PISTON	1	
70.010/130	PROFILED SEALING RING	1	Included in overhaul kit; see page 30.
70.010/140	ROUND SEALING RING	1	Included in overhaul kit; see page 30.
70.010/150	CUP SPRING	1	
70.010/160	OIL DAM	1	
70.010/170	PROFILED SEALING RING	1	Included in overhaul kit; see page 30.
70.010/180	K-RING	1	
70.130	UNDULATING SPRING	1	
70.140	STEEL PLATE	5	3.00 mm; Included in steel kit; see page 29.
70.150	FRICTION PLATE	4	Included in friction kit; see page 28.
70.170	SNAP RING	1	Selective snap ring; see page 26.





COUPLING B GROUP

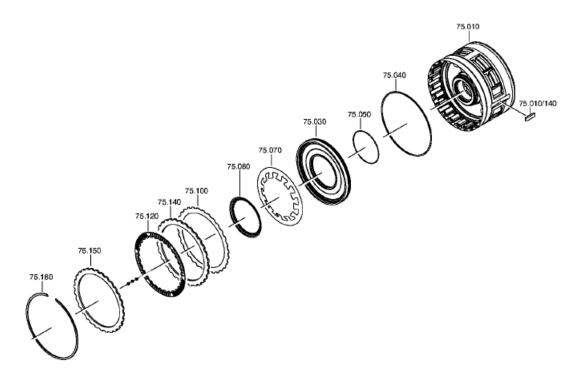
Position #	Description	Quantity	Notes
72.010	SUN GEAR SHAFT	1	
72.020	PISTON	1	
72.050	ROUND SEALING RING	1	Included in overhaul kit; see page 30.
72.060	ROUND SEALING RING	1	Included in overhaul kit; see page 30.
72.070	CUP SPRING	1	
72.080	OIL DAM	1	
72.100	ROUND SEALING RING	1	Included in overhaul kit; see page 30.
72.110	SPLIT RING	1	
72.130	UNDULATING SPRING	1	
72.140	END PLATE	1	3.00 mm; Included in steel kit; see page 29.
72.144	STEEL PLATE	5	2.40 mm; Included in steel kit; see page 29.
72.150	FRICTION PLATE	5	Included in friction kit; see page 28.
72.170	SNAP RING	1	Selective snap ring; see page 26.
72.200	PISTON RING	2	Included in overhaul kit; see page 30.
72.210	AXIAL NEEDLE BEARING	1	





COUPLING C GROUP

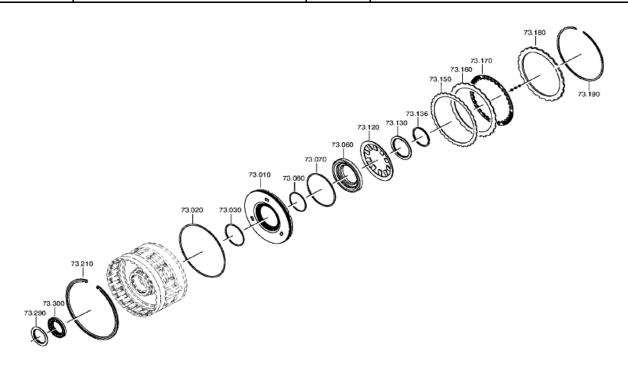
Position #	Description	Quantity	Notes
75.010	CYLINDER	1	
75.010/140	FITTING KEY	2	
75.030	PISTON	1	
75.040	ROUND SEALING RING	1	Included in overhaul kit; see page 30.
75.050	ROUND SEALING RING	1	Included in overhaul kit; see page 30.
75.070	CUP SPRING	1	
75.080	SPLIT RING	1	
75.100	UNDULATING SPRING	1	
75.120	FRICTION PLATE	4	Included in friction kit; see page 28.
75.140	STEEL PLATE	4	2.50 mm; Included in steel kit; see page 29.
75.150	END PLATE	1	3.50 mm; Included in steel kit; see page 29.
75.180	SNAP RING	1	Selective snap ring; see page 26.





COUPLING D GROUP

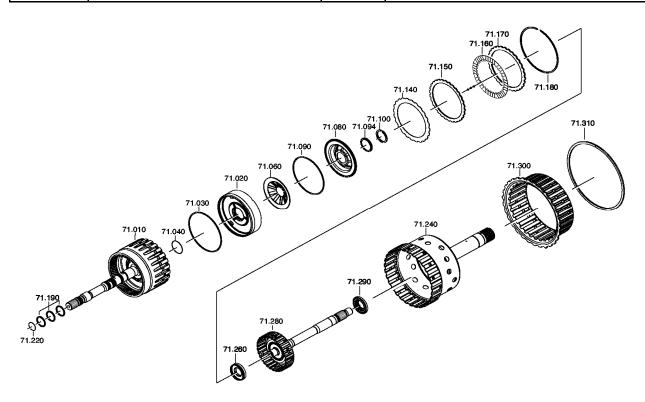
Position #	Description	Quantity	Notes
73.010	PISTON	1	
73.020	ROUND SEALING RING	1	Included in overhaul kit; see page 30.
73.030	ROUND SEALING RING	1	Included in overhaul kit; see page 30.
73.060	OIL DAM	1	
73.070	ROUND SEALING RING	1	Included in overhaul kit; see page 30.
73.080	ROUND SEALING RING	1	Included in overhaul kit; see page 30.
73.120	CUP SPRING	1	
73.130	SUPPORT SHIM	1	
73.136	SNAP RING	1	2.00 mm
73.150	UNDULATING SPRING	1	
73.160	STEEL PLATE	5	1.80 mm; Included in steel kit; see page 29.
73.170	FRICTION PLATE	5	Included in friction kit; see page 28.
73.180	END PLATE	1	3.50 mm; Included in steel kit; see page 29.
73.190	SNAP RING	1	Selective snap ring; see page 27.
73.210	SNAP RING	1	
73.290	ANGLE DISC	1	
73.300	AXIAL NEEDLE BEARING	1	





COUPLING E GROUP

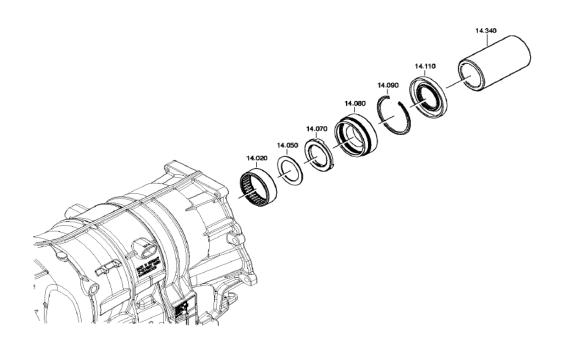
Position #	Description	Quantity	Notes
71.010	INPUT SHAFT	1	
71.020	PISTON	1	
71.030	ROUND SEALING RING	1	Included in overhaul kit; see page 30.
71.040	ROUND SEALING RING	1	Included in overhaul kit; see page 30.
71.060	CUP SPRING	1	
71.080	OIL DAM	1	
71.090	ROUND SEALING RING	1	Included in overhaul kit; see page 30.
71.094	FIXING PLATE	1	
71.100	SNAP RING	1	
71.140	UNDULATING SPRING	1	
71.150	STEEL PLATE	4	2.10 mm; Included in steel kit; see page 29.
71.160	FRICTION PLATE	4	Included in friction kit; see page 28.
71.170	END PLATE	1	3.50 mm; Included in steel kit; see page 29.
71.180	SNAP RING	1	Selective snap ring; see page 27.
71.190	SEALING RING	3	Included in overhaul kit; see page 30.
71.220	ROUND SEALING RING	1	Included in overhaul kit; see page 30.
71.240	SUN GEAR SHAFT	1	
71.260	AXIAL NEEDLE BEARING	1	
71.280	INTERMEDIATE SHAFT	1	
71.290	AXIAL NEEDLE BEARING	1	
71.300	DISC CARRIER	1	
71.310	SNAP RING	1	





OUTPUT GROUP

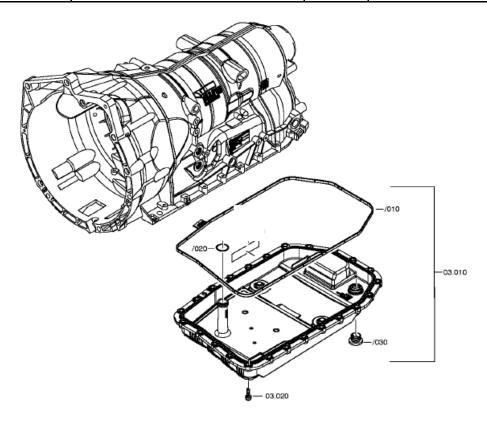
Position #	Description	Quantity	Notes
14.020	NEEDLE SLEEVE	1	
14.050	SHIM	1	Selective shim; see page 25.
14.070	AXIAL NEEDLE BEARING	1	
14.080	SUPPORT SHIM	1	
14.090	SNAP RING	1	
14.110	SHAFT SEAL	1	Included in overhaul kit; see page 30.
14.340	PROTECTING CAP	1	





FILTER GROUP

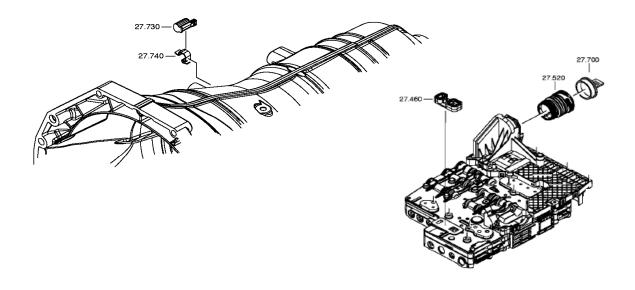
Position #	Description	Quantity	Notes
03.010	FILTER KIT	1	Included in filter kit; see page 28.
03.010/010	GASKET	1	Included in overhaul kit; see page 30.
03.010/020	ROUND SEALING RING	1	Included in overhaul kit; see page 30.
03.010/030	SCREW PLUG	1	Included in overhaul kit; see page 30.
03.020	TORX SCREW	24	M6X28.5





MECHATRONIC GROUP

Position #	Description	Quantity	Notes
27.460	GASKET	2	Included in overhaul kit; see page 30.
27.520	GUIDE SLEEVE	1	Included in overhaul kit; see page 30.
27.700	CAP	1	
27.730	CAPACITOR	1	
27.740	CLAMP	1	
N/A	MECHATRONIC	1	Only complete Service-Mechatronics are available.



CAUTION!

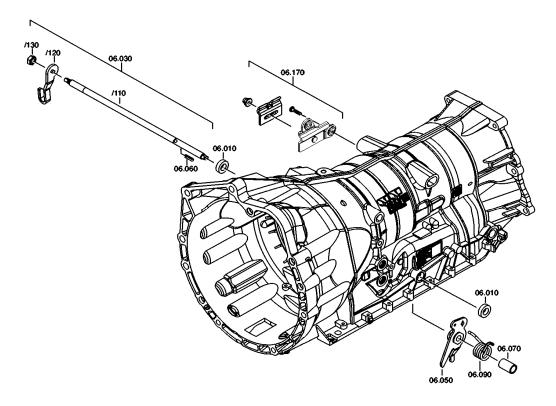
Only complete Service-Mechatronics are available.

Contact your local ZF Parts distributor for more information.



GEARSHIFT SYSTEM E-SHIFT GROUP

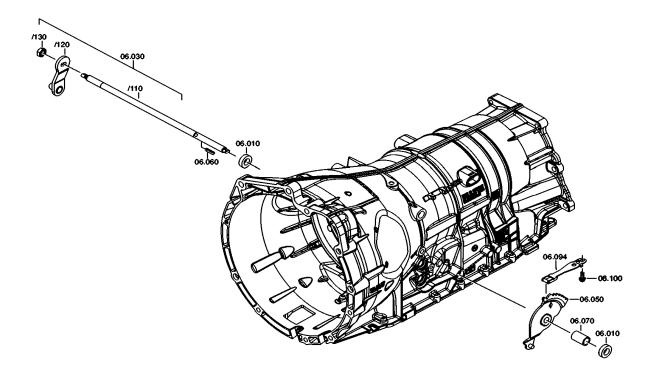
Position #	Description	Quantity	Notes
06.010	SHAFT SEAL	2	10X18X5; Included in overhaul kit; see page 30.
06.030	SELECTOR SHAFT ASSEMBLY	1	
06.030/110	SELECTOR SHAFT	1	
06.030/120	LEVER	1	
06.030/130	HEXAGON NUT	1	M8X1
06.050	PARKING LOCK DISC	1	
06.060	CLAMPING SLEEVE	1	
06.070	PIPE	1	
06.090	LEG SPRING	1	
06.170	ANGLE BRACKET	1	





GEARSHIFT SYSTEM M-SHIFT GROUP

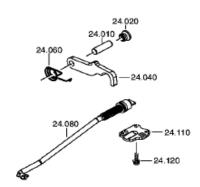
Position #	Description	Quantity	Notes
06.010	SHAFT SEAL	2	10X18X5
06.030	SELECTOR SHAFT ASSEMBLY	1	
06.030/110	SELECTOR SHAFT	1	
06.030/120	SELECTOR LEVER	1	
06.030/130	HEXAGON NUT	1	M8X1
06.050	ROOSTER COMB	1	
06.060	CLAMPING SLEEVE	1	
06.070	PIPE	1	
06.094	DETENT SPRING	1	
06.100	TORX SCREW	2	M6X13





PARKING LOCK GROUP

Position #	Description	Quantity	Notes
24.010	PIN	1	
24.020	SCREW PLUG	1	M14X1.5; Included in overhaul kit; see page 30.
24.040	PAWL	1	
24.060	LEG SPRING	1	
24.080	CONNECTING BAR	1	
24.110	GUIDING PLATE	1	
24.120	TORX SCREW	3	M6X20





6HP19X 1071 020 XXX / 6HP21X 1071 050 XXX SELECTIVE SHIMS

6HP19X / 6HP21X SELECTIVE SHIM

Position #	Select. Parts	Description	Quantity	Notes
10.090		OIL SUPPLY SHIM	-	
	0730.009.823	SHIM	1	5.00
	0730.009.529	SHIM	1	4.80
	0730.009.528	SHIM	1	4.60
	0730.009.527	SHIM	1	4.40
	0730.009.526	SHIM	1	4.20
	0730.009.525	SHIM	1	4.00
	0730.009.524	SHIM	1	3.80
	0730.009.523	SHIM	1	3.60
	0730.009.522	SHIM	1	3.40
	0730.009.521	SHIM	1	3.20
	0730.009.520	SHIM	1	3.00
	0730.009.519	SHIM	1	2.80
	0730.009.518	SHIM	1	2.60

6HP19X / 6HP21X SELECTIVE SHIM

Position #	Select. Parts	Description	Quantity	Notes
14.050		OUTPUT SHIM		
	0730.009.771	SHIM	1	2.80
	0730.009.770	SHIM	1	2.60
	0730.009.769	SHIM	1	2.40
	0730.009.768	SHIM	1	2.20
	0730.009.767	SHIM	1	2.00
	0730.009.766	SHIM	1	1.80
	0730.009.765	SHIM	1	1.60
	0730.009.764	SHIM	1	1.40



6HP19X 1071 020 XXX / 6HP21X 1071 050 XXX SELECTIVE SNAP RINGS

6HP19X / 6HP21X SELECTIVE SNAP RING

Position #	Select. Parts	Description	Quantity	Notes
70.170		COUPLING A SNAP RING		
	0730.513.834	SNAP RING	1	3.20
	0730.513.833	SNAP RING	1	3.00
	0730.513.832	SNAP RING	1	2.80
	0730.513.831	SNAP RING	1	2.60
	0730.513.830	SNAP RING	1	2.40
	0730.513.829	SNAP RING	1	2.20
	0730.513.828	SNAP RING	1	2.00
	0730.513.827	SNAP RING	1	1.80

6HP19X / 6HP21X SELECTIVE SNAP RING

Position #	Select. Parts	Description	Quantity	Notes
72.170		COUPLING B SNAP RING		
	0730.513.834	SNAP RING	1	3.20
	0730.513.833	SNAP RING	1	3.00
	0730.513.832	SNAP RING	1	2.80
	0730.513.831	SNAP RING	1	2.60
	0730.513.830	SNAP RING	1	2.40
	0730.513.829	SNAP RING	1	2.20
	0730.513.828	SNAP RING	1	2.00
	0730.513.827	SNAP RING	1	1.80

6HP19X / 6HP21X SELECTIVE SNAP RING

Position #	Select. Parts	Description	Quantity	Notes
75.180		COUPLING C SNAP RING		
	0730 513 845	SNAP RING	1	3.60
	0730 513 844	SNAP RING	1	3.40
	0730 513 843	SNAP RING	1	3.20
	0730 513 842	SNAP RING	1	3.00
	0730 513 841	SNAP RING	1	2.80
	0730 513 840	SNAP RING	1	2.60
	0730 513 839	SNAP RING	1	2.40
	0730 513 838	SNAP RING	1	2.20
	0730 513 837	SNAP RING	1	2.00
	0730 513 836	SNAP RING	1	1.80

ZF 6HP19X / 6HP21X Automatic Transmission – Spare Parts Catalog



6HP19X 1071 020 XXX / 6HP21X 1071 050 XXX SELECTIVE SNAP RINGS

6HP19X / 6HP21X SELECTIVE SNAP RING

Position #	Select. Parts	Description	Quantity	Notes
73.190		COUPLING D SNAP RING		
	0730.513.845	SNAP RING	1	3.60
	0730.513.844	SNAP RING	1	3.40
	0730.513.843	SNAP RING	1	3.20
	0730.513.842	SNAP RING	1	3.00
	0730.513.841	SNAP RING	1	2.80
	0730.513.840	SNAP RING	1	2.60
	0730.513.839	SNAP RING	1	2.40
	0730.513.838	SNAP RING	1	2.20
	0730.513.837	SNAP RING	1	2.00
	0730.513.836	SNAP RING	1	1.80

6HP19X / 6HP21X SELECTIVE SNAP RING

Position #	Select. Parts	Description	Quantity	Notes
71.180		COUPLING E SNAP RING		
	0730.513.853	SNAP RING	1	3.20
	0730.513.852	SNAP RING	1	3.00
	0730.513.851	SNAP RING	1	2.80
	0730.513.850	SNAP RING	1	2.60
	0730.513.849	SNAP RING	1	2.40
	0730.513.848	SNAP RING	1	2.20
	0730.513.847	SNAP RING	1	2.00
	0730.513.943	SNAP RING	1	1.80

ZF 6HP19X / 6HP21X Automatic Transmission – Spare Parts Catalog



Kits Content

6HP19X / 6HP21X Kits Content

All 6HP19X / 6HP21X Filter Kit (Plastic Oil Pan) - 1071 298 009

Position #	ZF Part #	Description	Quantity	Where used (1071)	Notes
03.010	1071 298 009	Plastic Oil Pan incl.	1	All	
		Filter	1	All	
		Gasket	1	All	
		Round Sealing Ring	1	All	

6HP19X Friction Kit - 1071 298 013

Position #	ZF Part #	Description	Quantity	Where used (1071)	Notes
70.150	1071 272 005	Friction Plate A	4	See Chart 013 Below	
71.160	1071 271 033	Friction Plate E	6	See Chart 013 Below	
72.150	1071 272 004	Friction Plate B	6	See Chart 013 Below	
73.170	1071 273 003	Friction Plate D	5	See Chart 013 Below	
75.120	1071 275 005	Friction Plate C	4	See Chart 013 Below	

Chart 013 Friction kit applications

6HP19X 1071 020 006 to 008

6HP21X Friction Kit - 1071 298 014

Position #	ZF Part #	Description	Quantity	Where used (1071)	Notes
70.150	1071 272 005	Friction Plate A	4	See Chart 014 Below	
71.160	1071 271 082	Friction Plate E	6	See Chart 014 Below	
72.150	1071 272 004	Friction Plate B	6	See Chart 014 Below	
73.170	1071 273 003	Friction Plate D	5	See Chart 014 Below	
75.120	1071 275 005	Friction Plate C	4	See Chart 014 Below	

Chart 014 Friction kit applications

6HP21X
1071 050
001
006
008 to 012
014 to 017



Kits Content

6HP19X / 6HP21X Kits Content

6HP19X / 6HP21X Steel Kit - 1071 298 011

Position #	ZF Part #	Description	Quantity	Where used (1071)	Notes
70.140	1071 372 010	Steel Plate A	5	See Chart 011 Below	
71.150	1071 371 048	Steel Plate E	5	See Chart 011 Below	
71.170	1071 371 094	End Plate E	1	See Chart 011 Below	
72.144	1071 372 025	Steel Plate B	6	See Chart 011 Below	
72.140	1071 372 061	End Plate B	1	See Chart 011 Below	
73.160	1071 373 009	Steel Plate D	5	See Chart 011 Below	
73.180	1071 373 006	End Plate D	1	See Chart 011 Below	
75.140	1071 375 006	Steel Plate C	4	See Chart 011 Below	
75.150	1071 375 007	End Plate C	1	See Chart 011 Below	

Chart 011 Steel kit applications

6HP19X 1071 020	6HP21X 1071 050
006 to 007	001
	009 to 010
	014 to 016

6HP19X / 6HP21X Steel Kit - 1071 298 012

Position #	ZF Part #	Description	Quantity	Where used (1071)	Notes
70.140	1071 372 010	Steel Plate A	5	See Chart 012 Below	
71.150	1071 371 052	Steel Plate E	6	See Chart 012 Below	
71.170	1071 371 093	End Plate E	1	See Chart 012 Below	
72.144	1071 372 025	Steel Plate B	6	See Chart 012 Below	
72.140	1071 372 061	End Plate B	1	See Chart 012 Below	
73.160	1071 373 009	Steel Plate D	5	See Chart 012 Below	
73.180	1071 373 006	End Plate D	1	See Chart 012 Below	
75.140	1071 375 006	Steel Plate C	4	See Chart 012 Below	
75.150	1071 375 007	End Plate C	1	See Chart 012 Below	

Chart 012 Steel kit applications

6HP19X	6HP21X		
1071 020	1071 050		
008	006		
	008		
	011		
	012		
	017		

ZF 6HP19X / 6HP21X Automatic Transmission – Spare Parts Catalog



Kits Content

6HP19X / 6HP21X Kits Content

6HP19X / 6HP21X Overhaul Kit - 1071 298 007

				Where used	
Position #	ZF Part #	Description	Quantity	1071 020	Group
				1071 050	
75.040	0734 313 007	Round Sealing Ring	1	1071 050	Coupling C
75.040	0734 313 195	Round Sealing Ring	1	1071 020	Coupling C
75.050	0734 313 222	Round Sealing Ring	1	All	Coupling C
73.020	0734 313 195	Round Sealing Ring	1	All	Coupling D
73.030	0734 313 221	Round Sealing Ring	1	All	Coupling D
73.070	0734 313 019	Round Sealing Ring	1	All	Coupling D
73.080	0734 313 030	Round Sealing Ring	1	All	Coupling D
70.010/170	0501 320 493	Profiled Seal Ring	1	All	Coupling A
70.010/140	0734 313 028	Round Sealing Ring	1	All	Coupling A
70.010/130	0501 320 492	Profiled Seal Ring	1	All	Coupling A
72.050	0734 313 027	Round Sealing Ring	1	All	Coupling B
72.060	0734 313 033	Round Sealing Ring	1	All	Coupling B
72.100	0734 313 027	Round Sealing Ring	2	All	Coupling B
72.200	0734 317 403	Piston Ring	2	All	Coupling B
71.030	0734 313 040	Round Sealing Ring	1	All	Coupling E
71.040	0734 313 193	Round Sealing Ring	1	All	Coupling E
71.090	0734 313 009	Round Sealing Ring	1	All	Coupling E
71.190	0734 317 387	Sealing Ring	3	All	Coupling E
71.220	0734 313 846	Round Sealing Ring	1	All	Coupling E
01.030	0501 319 279	Sealing Sleeve	2	All	Gearbox housing
01.040	0501 319 280	Sealing Sleeve	1	All	Gearbox housing
01.050	0501 319 281	Sealing Sleeve	1	All	Gearbox housing
01.100	0501 321 921	Screw Plug	1	All	Gearbox housing
01.130	0501 321 922	Screw Plug	1	1071 020 1071 050	Gearbox housing
01.140	0501 321 922	Screw Plug	1	All	Gearbox housing
06.010	0734 319 801	Shaft Seal	2	All	Gearshift system
14.110	0734 319 633	Shaft Seal	1	All	Output
24.020	0501 323 684	Screw Plug	1	All	Parking lock
27.460	0501 321 776	Gasket	2	All	Mechatronic
27.460	0501 321 777	Gasket	2	All	Mechatronic
27.520	0501 216 272	Guide Sleeve	1	All	Mechatronic
03.010/030	0501 318 960	Screw Plug	1	All	Filter
03.010/020	0501 319 012	Round Sealing Ring	1	All	Filter
03.010/010	0501 323 156	Gasket	1	All	Filter
10.010/170	0734 319 695	Shaft Seal	1	All	Oil supply
10.040/170	0734 401 295	Piston Ring	1	All	Oil supply
10.040/160	0734 401 291	Piston Ring	1	All	Oil supply
10.020	0734 313 083	Round Sealing Ring	1	All	Oil supply
10.070	0734 313 165	Round Sealing Ring	1	All	Oil supply
10.080	1071 210 052	Torx Screw	11	All	Oil supply

Kits may contain items not used in all applications